Journal of Pharmaceutical Research International



34(44A): 63-74, 2022; Article no.JPRI.89298 ISSN: 2456-9119 (Past name: British Journal of Pharmaceutical Research, Past ISSN: 2231-2919, NLM ID: 101631759)

Formulation, Physico-chemical Evaluation and Comparative Stability Studies of *Dillenia indica* (pulp) based Antidandruff and Anti Hair Fall Cream with Marketed Brand

Kamal Deka^a, Ramen Kalita^{b*}, Subhashis Debnath^a and Satyendra Deka^c

^a Department of Pharmaceutics, Royal Global University, Guwahati, India. ^b Department of Pharmacology, Pratiksha Institute of Pharmaceutical Sciences, Guwahati, India. ^c Department of Pharmaceutical Chemistry, Pratiksha Institute of Pharmaceutical Sciences, Guwahati, India.

Authors' contributions

This work was carried out in collaboration among all authors. All authors read and approved the final manuscript.

Article Information

DOI: 10.9734/JPRI/2022/v34i44A36335

Open Peer Review History:

This journal follows the Advanced Open Peer Review policy. Identity of the Reviewers, Editor(s) and additional Reviewers, peer review comments, different versions of the manuscript, comments of the editors, etc are available here: https://www.sdiarticle5.com/review-history/89298

Original Research Article

Received 02 May 2022 Accepted 07 July 2022 Published 12 July 2022

ABSTRACT

Background: *Dillenia Indica* as a medicinal plant is one of the widely used herbs by the various tribes of entire North East (mostly in Assam) and traditionally the jelly like content inside the fruit was used to treat dandruff and falling hairs.

Objectives: The current work was performed with an objective to assess the antidandruff and anti hair fall property of *Dillenia indica* (pulp), the jelly like content inside the fruit with a marketed brand. **Methods:** With utilization of different concentrations of *Dillenia indica* (pulp) as main drug and with other chemicals different cream formulations are made and optimized. All the formulations along with marketed brand are investigated for their physico-chemical properties. Stability studies of freeze-thaw, elevated temperature exposure and thermal stability study was performed. All the results of the formulations were compared with marketed brand.

Results: All the result of freeze-thaw, elevated temperature exposure and thermal stability study of all formulations (F1,F2,F3) shows similar characteristic behavior with marketed brand except in elevated temperature exposure where all the formulations fails to withstand the temperature excluding the marketed brand (BRYLCREEM). Physico-chemical parameters like p^H, FFA,

*Corresponding author: E-mail: ramengips89@gmail.com;

TFM has been studied for formulations F1, F2, F3 and with brand product. All the formulations along with brand product are showing similar kind of result along with similar Spreadability and homogeneity.

Keywords: Free fatty acid (FFA); Total fatty matter (TFM); freeze-thaw stability; elevated temperature exposure; spreadability.

1. INTRODUCTION

Medicinal plants have long been used in traditional medicine and ethnomedicine all across the world. These medicinal plants' constituents have exhibited a variety of therapeutic qualities that can be employed in drug research and synthesis. Medicinal plants had a significant part in the evolution of human societies all across the world. Dillenia Indica, also known as elephant apple [1] or chulta, is a Dillenia species native to southeastern Asia, ranging from India. through Bangladesh. and Sri Lanka southwestern China (Yunnan) and Vietnam, and south via Thailand to Malaysia and Indonesia. It is a evergreen shrub or small to medium-sized tree that can reach a height of 15 metres. Its branches serve as excellent firewood. The flowers are big, with five white petals and a diameter of 15-20 cm. Its distinctive round fruits are huge, greenish yellow, and contain many seeds. The fruit has a diameter of 5-12 cm and is made up of 15 carpels, each of which contains five seeds embedded in an edible but fibrous pulp. In India, Nepal, Bangladesh, and Sri Lanka, it is widely available [2]. It is mostly found in Assam's north-east region. It is known as Outenga in Assamese, Bharija in Sanskrit, and Indian catman in English [3].



Image 1. Dillenia Indica

1.1 Traditional & Medicinal uses of Dillenia indica

D. indica (Outenga) is a commonly utilised herb by numerous tribes throughout the North East (mostly in Assam)

ii. It is an evergreen plant that can be found in the natural forest. It was traditionally used to treat

dandruff and falling hairs because of the jelly-like material inside the fruit [4].

iii. It has been discovered that the juice of leaves, bark, and leaves was blended and given orally for the treatment of cancer in many parts of North East India in the past.

iv. A mixture of bark and leaves from *D.indica* is used to cure diarrhoea.

v. The leaves and bark are used as astringents and laxatives.

vi. *D.indica* has antimicrobial action.

vii. It's a word that's employed

Stability tests are carried out under a variety of temperature and humidity settings. Leaving humidity aside, there are two reasons for incubating a product at different temperatures [5]. The first step is to establish product stability at room temperature for various locations of the world; the stability test involves all types of environmental stress. Accelerated-time data, when combined with accelerated conditions, provides a complete view of the cream product's stability issues, which can also be seen in realtime investigations [6]. Physical and chemical stability tests are crucial in describing product properties over time and under various environmental circumstances. Accelerated-time studies are the only ones that can provide reliable information [7]. The tests are frequently carried out at 37°C, 400°C, and 450°C during 1, 2, 3....8 months but the temperature used and the duration will depend on the product type. Temperature cycling and/or a "freeze-thaw" test can uncover some types of flaws faster than storage at a constant temperature. For specific types of items, freeze-thaw testing should be considered [8].

Suspension problems (a tendency to crystallise or cloud), emulsion and cream instability, package design issues (such as wrinkling or loss of label, cracking or distortion), and corrosion of internal lacquers in during storage and transport are examples of problems that can be detected by freeze-thaw testing. Stability testing at these extremes should be considered, for example:

a) Freeze-thaw testing and low-temperature testing

c) Thermal stress testing at high temperatures.

1.2 Variability in Parameters during the Course of a Product's Shelf Life

It's crucial to keep in mind when building a stability test protocol that as the qualities of a product may alter as it ages. As a result of this, stability testing may require testing of properties other than those that would be reviewed during first release testing Because the test will vary depending on the product category and package type, the following criteria are provided as an example only and are neither exhaustive nor a minimum requirement

- 1. Appearance, colour, and odour
- 2. Viscosity
- 3. Container modifications

2.1 Chemical Requirement

4. Weight fluctuations

5. PH

6. Microbial test demonstrating the product's ability to prevent microbial growth during normal use, as well as other tests as needed.

7. Analytical data for a given product type in relation to other criteria [10].

2. MATERIALS AND METHODS

Fruit of *Dillenia indica* was collected in January from Lakhimpur, Assam. The plant material was authenticated by Dr. P.P. Baruah, Head Department of Botany, Gauhati University, Authantication No. Acc.No.18398 dt.15.02.2018

Chemical name	Company name	
Olive oil	Himedia	
Potassium hydroxide (KOH)	Mark	
Glycerin	Himedia	
Stearic acid	Himedia	
Methyl paraben	Merck	
Polypropylene glycol	Merck	
Hydrochloric acid (HCL)	Ranbaxy	
Methyl orange	Merck	
Petroleum benzene	Merck	
Methanol	Merck	
Phenolphthalein	Merck	

Table 1. Chemicals required



Drug

Fig 1. Dillenia indica (pulp)

Chemical used for Formulation

Table 2.

Olive oil Potassium hydroxide (KOH) Glvcerin Steric acid Methyl paraben Polypropylene glycol Water Perfume Drug (Dillenia indica pulp)

2.2 Methods

1. Parameters for analysis

- р^н \triangleright
- \triangleright Total fatty matter
- Free fatty acid ≻
- Spredebility
- \triangleright Homogeneity

2. Stability study

а Stress stability study

i.Freeze Thaw stability ii.Elevated temperature exposure iii.Thermal stability

Determination of P^{H:} Procedure: \triangleright

- For p^{H} determination of cream (10% w/v) a) solution is made.
- For cream 10 gram sample is taken and b) volume is made up to 100 ml to make 10% w/v solution. After that the electrode of the p^H meter is dipped in the solution to measure the solution p^H
- For lotion p^{H} is determined as such. c)

Determination of TFM (Total Fatty Matter)

Procedure:

- Take 4-5 gm. of sample in 250 ml glass a) beaker.
- Add 50 ml 1:1 HCl solution and boil. Add b) 1ml of methyl orange indicator.
- Put the mixture in separating funnel and c) add 30 ml of petroleum ether. Shake and allow standing for 5 minutes. Repeat the above process twice.
- d) Fatty matter will dissolve in the upper layer (petroleum ether layer).

e) Discard the lower laver & filter the ether layer & take in a previously measured beaker.

Allow to evaporate the petroleum ethers in a water bath. The fatty matter will remain in the bottom of the beaker. Take the wt. of the fatty matter (Residue) [9].

Calculation: TFM= Residue weight in gm. × 100 / sample wt. in qm.

Determination of % Free Fatty Acid (FFA) of Sample

Procedure:

- a) Take 10 gm. of sample in conical flask (W).
- b)
- Add 50 ml of ethanol (95%) previously c) neutralized with 0.1 (M) KOH to phenolphthalein solution. Boil the mixture for 5 minutes.
- d)
- Add 1 ml of phenolphthalein solution as e) indicator and titrate with 0.1 M KOH solution until the solution remains faintly pink after shaking for 30 minutes.

Calculation: % FFA= 2.82 × N / W

W = Weight in gm. of the sample. N = No. of mlof 0.1 M KOH required.

\geq **Determination of Spredebility** \triangleright

- \triangleright Procedure: Through visual observation.
- **Determination of Homogeneity**
- Procedure: Through visual observation. \geq

2.3 Stability Study

I. Stress Stability Test (Short duration)

The product is also subjected in the following tests:

- Freeze-Thaw Stability (Colipa Guidelines (ECTPA)
- Elevated temperature exposure (55°c ± 2°c)
- Thermal Stability (IS7679:1978)

II. Freeze-Thaw Stability

- a) Product is subjected to thermal stress.
- b) It's the sudden temperature shock to the product there by forcing product for destabilization.
- c) Product is suddenly subjected to two extreme temperature conditions viz. 75°c & 10°c.
- d) Product is subjected 75°c to 10°c to 75°c. This is considered as one cycle.
- e) It comprise of minimum 3 cycles.
- f) Product is visually checked for any separation or DE stability.

Methodology

- a) Samples were subjected to 75°c for 30 minutes and then suddenly cooled to 10°c for 30 minutes. Allowed to set for 30 minutes. This was considered as one cycle.
- b) Such 3 cycles were carried out.
- c) Samples were visually observed after each cycle.

III. Elevated Temperature Exposure (55°c)

a) Product is subjected to thermal stress.

- b) This test accelerates signs of possible instability in the product.
- c) The product is subjected to 55°c [10].

Methodology

- Samples were placed in transparent glass bottles with a proper lid to avoid any water loss during the test period.
- b) Test was conducted at constant temperature $55^{\circ}c \pm 2^{\circ}c$.
- c) Generally one week is sufficient to comment on stability of product during its shelf life of product.
- d) Samples were visually observed for any phase separation on second, fifth and eighth day.

Thermal Stability Test

This test determines instability of an emulsion under given condition.

Methodology

- A 20 mm broad and 5 mm thick stripe of the product was spreaded on the internal wall of the beaker of 100 ml capacity in its total height.
- b)
- c) The beaker kept for 8 hrs in the humidit, chamber at 60-70% relative humidity and temperature of $40^{\circ}c \pm 1^{\circ}c$.
- d)
- e) On removal from thermostat, oil separation was observed, if any [11].

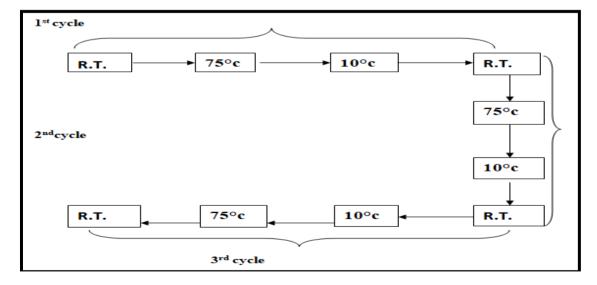


Image 2. Study method and its application

3. RESULT AND DISCUSSION

Physico-chemical parameters like p^H, FFA, TFM has been studied for formulations F1, F2, F3 (Table 3, 4 and 5) and with brand product. All the formulations along with brand product are showing similar kind of result along with similar Spreadability and homogeneity (Table 6). The p^H of F1, F2 and F3 are showing similar result compared with brand. However highest p^H is noticed in F1 among all the studied formulation (Fig2). The free fatty acid (FFA) of F1, F2 and F3 are showing similar result compared with brand. However highest FFA is noticed in F1 among all the studied formulation (Fig3). The Total fatty matter (TFM) of F1, F2 and F3 are showing similar result compared with brand. However highest TFM is noticed in F2 among all the studied formulation (Fig4). Fig 5, 6,7 and Table 7 showing the result of complete 1st, 2nd and 3rd

3.1 Formula Optimisation

cvcle of Freeze-Thaw stability study. After completion of all cycle no physical change was observed for all formulations (F1, F2, F3) along with brand product. Fig 8 and Table 8 showing the result of elevated temperature exposure study. After completion of all measured time sign of separation was observed for all formulations (F1, F2, F3) excluding brand product. Brand product shows no sign of separation after elevated temperature exposure study. Fig 9 and Table 9 showing the result of thermal stability study. After completion of thermal stability study no change was observed for all formulations (F1. F2, F3) including brand product. After completion of all the stability studies all formulations (F1,F2,F3) including brand product passes the stability test in all stability conditions except in elevated temperature exposure where all the formulations fails to withstand the temperature excluding the marketed brand (Table 10).

Table 3. F1:250 ml

Chemicals	Quantity	
Olive oil	10.5 ml	
Potassium hydroxide(KOH)	10.5 ml	
Glycerine	7 ml	
Steric acid	17.5 gm.	
Methyl perabin	3.5 gm.	
Polypropylene glycol	35 om.	
Water	140 ml	
Perfume	2-3 drops	
Drug(Dillenia indica) pulp	25 gm. (10 percent)	

Table 4. F2:250 ml

Chemicals	Quantity
Olive oil	12 ml
Potassium hydroxide(KOH)	12 ml
Glycerine	12 ml
Steric acid	17.5 gm.
Methyl perabin	4 om.
Polypropylene glycol	40gm.
Water	140 ml
Perfume	2-3 drops
Drug(Dillenia indica) pulp	12.5 gm. (5 percent)

Table 5. F3: 250 ml

Chemicals	Quantity	
Olive oil	12 ml	
Potassium hydroxide(KOH)	11 ml	
Glycerine	8ml	
Steric acid	18 gm.	

Methyl perabin	4 om.
Polypropylene glycol	37 am.
Water	140 ml
Perfume	2-3 drops
Drug (Dillenia indica) pulp	20 gm. (8 percent)

Table 6. Physico-chemical parameters

	Formulation			
Parameters	F1(10%)	F2(5%)	F3(8%)	BRAND
рН	7.9	72	6.9	FAT
FFA	0.98	0.9	0.92	0.8
TEM	21gm	25 gm.	20 gm.	18
Spreadibility	**	**	*	***
Homogenity	**	**	**	***

*Below satisfactory, ***Good, ** Satisfac Tory

Table 7. Freeze thaw stability-after 3rd cycle

After completion of 1,23" cycle Physical status of the formulation				
Si. No.	Product	Observation	Texture	Color
1	FI	NO Change	NO Change	NO Change
2	F2	NO Change	NO Change	NO Change
3	F3	NO Change	NO Change	NO Change
4	Brand product	NO Change	NO Change	NO Change

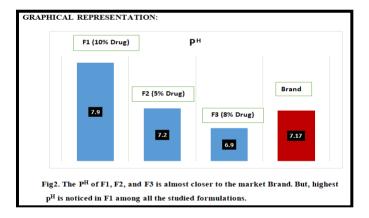


Fig. 2. Graphical Representation of P^h among the Formulations (F1, F2, F3 & marketed brand)

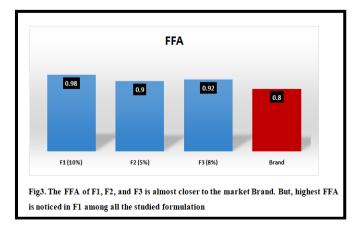


Fig. 3. Graphical Representation of FFA among the Formulations (F1, F2, F3 & Marketed Brand)

Deka et al.; JPRI, 34(44A): 63-74, 2022; Article no.JPRI.89298

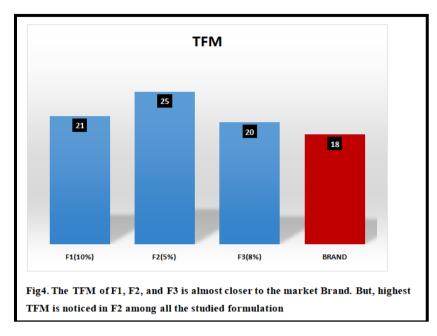


Fig. 4. Graphical representation of tfa among the formulations (F1, F2, F3 & marketed brand)

3.2 Stability Study of Formulation (Under Stress Condition)

SI	PRODUCT	Observation after completion of 1 st cycle		
NO	PRODUCT	Cycle change statu	s observation	
		75 °c	10°c	
1	Fl	The space of the	5 IN AND CASE	
2	F2	and apple Care 3	E It and Cio's	
3	F3		1 1" que fiore	
4	Brand product		The specie (10 - c	

Fig. 5. Freeze thaw stability-after 1st cycle

Si.		Observation after completion of	2 nd cvcle	
No. Product name		Cycle change status observation		
		75°	10°	
1	Fl	To white can be		
2	F2	and mysels (and	E and energy (to be	
3	F3	The state last a	To had synthe (10 °C	
4	Brand product	Street garant (353	Assent primes due upter (10°5)	

Fig. 6. Freeze thaw stability-after 2nd cycle

Si.	Product name	Observation after completion of 3 rd cycle Cycle change status observation	
No.	Product hame	75 °C	10°C
1	F1		a Al strigte (ar)
2	F2	The art make past	The set apple (1000)
3	F3		Fg 3 ⁴⁴ +yells (116"+
4	Brand product	ar are see (are)	

Fig. 7. Freeze thaw stability-after 3rd cycle

	Observation(After Elevated Temperature Exp				
Product details	24 Hours	24 Hours 4th Day 8th day			
FI	NO Change	NO Change	Sign of separation		
FI	NO change	NO Change	Sign of separation		
F3	NO Change	NO Change	Sign of separation		
brand product	NO Change	NO Change	No Signofseparation		

Table 8. Observation after elevated temperature exposure

Table 9. Thermal stability study

Product details	Observation (thermal stability study)		
	Before	After	
FI	NoChange	NoChange	
A	NoChange	NoChange	
В	NoChange	NoChange NoChange	
Brand Product	NoChange	NoChange	

Table 10. Observation of stability study

Sr. No.	Formsbition	Freeze-Thaw-Stability	Elevated temperature exposure (55°C + 29C)	Thermal Stability
ft	FI	PASSES	FAILS	PASSES
2	F2	PASSES	FAILS	PASSES
3	F3	PASSES	FAILS	PASSES
4	Brand	PASSES	PASSES	PASSES






Fig. 8. Stability study of formulation (under elevated temperature exposure (55[°]C)




Fig. 9. Stability study of formulation (under thermal stability study)

4. CONCLUSION

Formulation F1 (Formulation F1), F2 (Formulation F2), F3 (Formulation F3) given in (Table 3,4,5) are showing almost similar physicochemical characteristics with the marketed brand (Brylcreem) and their stability standards are quite same except in elevated temperature exposure where all the formulations fails to withstand the temperature excluding the marketed brand. for further study of all formulations chemical test also can be done in different stability conditions. At last microbiological test also can be done.

ACKNOWLEDGMENT

Authors are thankfull to Assam Royal Global University and Pratiksha Institute of

Pharmaceutical Sciences, Guwahati for their support.

COMPETING INTERESTS

Authors have declared that no competing interests exist.

REFERENCES

- Shakil Ahamed and Anjan Borah. Elephant apple fruit and its potential health benefits: A review. The Pharma Innovation Journal. 2022;SP-11(6):1174-1178.
- 2. Chandana Choudhury Barua, Nilofar Yasmin and Lipika Buragohain. A review update on *Dillenia indica*, its morphology, phytochemistry and pharmacological activity with reference to its anticancer activity. MOJ Bioequiv Availab. 2018; 5(5):244–254.
- 3. Harsha Rai and Dr Shuchi Upadhyay Atul Sajwan. An overview of *Dillenia indica* and their properties. The Pharma Innovation Journal. 2020;9(6):41-44.
- 4. Abdel Naser Zaid, Nidal Amin Jaradat, Ahmad Mustafa Eid, Hamzeh Al Zabadi, Abdulsalam Alkaiyat and Saja Adam Darwish. Ethnopharmacological survey of home remedies used for treatment of hair and scalp and their methods of preparation in the West Bank-Palestine. BMC Complement Altern Med. 2017;17: 355.
- Jaradat N, Zaid AN. Herbal remedies used for the treatment of infertility in males and females by traditional healers in the rural areas of the West Bank/Palestine. BMC Complement Altern Med. 2019; 19(1):194. DOI: 10.1186/s12906-019-2617-2.
- 6. Alyoussef A. Survey of use of herbal and home remedies for hair and scalp among

women in North West Saudi Arabia. Dermatol Reports. 2020;12(2):8651. DOI: 10.4081/dr.2020.8651.

- Lara El-Hawari 1,2 and Heike Bunjes. Premix Membrane Emulsification: Preparation and Stability of Medium-Chain Triglyceride Emulsions with Droplet Sizes below 100 nm. Molecules. 2021; 26:6029. https://doi.org/10.3390/ molecules26196029.
- Reyhan Selin Uysal, Esra Acar-Soykut, Ismail Hakki Boyac. Determination of yolk:white ratio of egg using SDS-PAGE . Food Sci Biotechnol. 2020;29(2):179–186 Available: https://doi.org/10.1007/s10068-019-00650-4.
- Aziz MA, Adnan M, Khan AH, Sufyan M, Khan SN. Cross-Cultural Analysis of Medicinal Plants commonly used in Ethnoveterinary Practices at South Waziristan Agency and Bajaur Agency, Federally Administrated Tribal Areas (FATA), Pakistan. J Ethnopharmacol. 2018; 210:443-468.

DOI: 10.1016/j.jep.2017.09.007.

- Phumthum M, Srithi K, Inta A, Junsongduang A, Tangjitman K, Pongamornkul W, Trisonthi C, Balslev H. Ethnomedicinal plant diversity in Thailand. J Ethnopharmacol. 2018; 214:90-98. DOI: 10.1016/j.jep.2017.12.003.
- Olga Koshkina, Lijun Thayyil Raju, Anke Kaltbeitzel, Andreas Riedinger, Detlef Lohse, Xuehua Zhang, and Katharina Landfester. Surface Properties of Colloidal Particles Affect Colloidal Self-Assembly in Evaporating Self-Lubricating Ternary Droplets. ACS Appl. Mater. Interfaces. 2022; 14(1):2275–2290.

© 2022 Deka et al.; This is an Open Access article distributed under the terms of the Creative Commons Attribution License (http://creativecommons.org/licenses/by/4.0), which permits unrestricted use, distribution, and reproduction in any medium, provided the original work is properly cited.

Peer-review history: The peer review history for this paper can be accessed here: https://www.sdiarticle5.com/review-history/89298