

International Journal of Environment and Climate Change

12(8): 57-64, 2022; Article no.IJECC.85463 ISSN: 2581-8627 (Past name: British Journal of Environment & Climate Change, Past ISSN: 2231–4784)

Effect of Nitrogen Levels on the Growth and Yield of Spring Maize

Nawabpet Prudhvi^{a*} and Chandra Mohan Mehta^{a≡}

^a Department of Agronomy, School of Agriculture, Lovely Professional University, Jalandhar, Punjab, 144411, India.

Authors' contributions

This work was carried out in collaboration between both authors. The study was designed by authors NP, CMM the biochemical protocolizations were established, the experiment was carried out and the data analysed and interpreted were collected. The paper has been written by authors NP & CMM. Both authors read and approved the final manuscript.

Article Information

DOI: 10.9734/IJECC/2022/v12i830722

Open Peer Review History:

This journal follows the Advanced Open Peer Review policy. Identity of the Reviewers, Editor(s) and additional Reviewers, peer review comments, different versions of the manuscript, comments of the editors, etc are available here: https://www.sdiarticle5.com/review-history/85463

Original Research Article

Received 25 January 2022 Accepted 03 April 2022 Published 07 April 2022

ABSTRACT

The research entitled the "Effect of different nitrogen levels on the growth and yield of spring maize" was conducted in the agriculture research farm of Lovely Professional University, Phagwara. Three different doses of nitrogen was used at different concentrations from lowest to highest. The doses of Nitrogen are denoted as N1, N2 and N3 viz 80kgN₂ha⁻¹, 120 kg N₂ha⁻¹ and 160 kg N₂ha⁻¹ respectively. All the doses of nitrogen are compared with each other for the measurement of morphological parameters like plant height, the number of leaves and dry weight accumulation. In yield parameters, the grain yield, test weight, stover yield and shelling percentage was calculated. From the experiment, it was observed that the highest results were found in the treatment with the highest nitrogen dose with 160 Kg N/ha. The morphological parameters like plant height, number of leaves per plant and dry weight accumulation were found highest in N3 which is 160Kg N/ha. The yield parameters like grain yield, shelling percentage, stover yield and test weight are also found high in the treatment with the application of the highest amount of nitrogen that is 160Kg N/ha. From this research, the best results are provided by N3 which is 160 Kg N/ha, after that the moderate results are provided by N2 which is 120Kg N/ha and the least results were provided by N1 which is 80Kg N/ha.

[■]Head of Department;

^{*}Corresponding author: E-mail: prudhvinawabpet053@gmail.com, nawabpet.11902737@lpu.in;

Keywords: Effect; grain; growth; nitrogen; shelling; yield.

1. INTRODUCTION

Maize is regarded as one of the most important cereal crops and provides as a source of food to most of the human population. Maize is a crop that provides a very high yield and produces a large number of maize grains per unit area. Maize is a short duration crop and is cultivated in two seasons within a year is in the spring season which is spring maize and the second one is in autumn season [1]. With the rise in the green revolution, the use of chemical fertilizers also gets increased and it will reduce the gap within the nutrient use efficiency (NUE) and the crop vield [2]. This all occurs due to the increased demand for food and increasing population. With the rise in the green revolution, farmers started to use excessive fertilizers to get a high amount of vield. But the excessive use of fertilizers is not able to maintain the yield for many years and later degrades the environment and soil health also by reducing the nitrogen use efficiency [3]. The proper management of fertilizers and their application rates should be properly managed and should be according to the demands of the crop for maintaining the productivity of crop and to avoid nutrient losses. Among all the macro-Nitrogen, Phosphorus nutrients like and Potassium etc. [4]. Nitrogen is the most limiting macronutrient for production in agriculture. Because all the crops require nitrogen in a very good quantity than other nutrients for their proper growth and development. The application of Nitrogen is different for different crops [5]. The use of slow-release fertilizers is more effective than other fertilizers [6]. The vield of maize grain and the vield of maize biomass increase [7]. There is a specific amount of fertilizer used for achieving the good results of spring maize and it completely depends upon the time of application, type of application and the type of fertilizer used. Maize is regarded as a very good fodder crop because the leaves of maize contain a very good amount of protein and energy as compared to the other forage crops mainly in cereals crops [8]. The green plants of maize are used for fodder because they are short-duration crops as well as they can obtain the vegetative parts in a very short period [9]. The dry matter yield of spring maize depends upon genetic and environmental factors [10]. In the production of forage crops, the leaf area and the structure of the canopy are most important [11]. Nitrogen plays a very important role in the better productivity of crops like maize. But its deficiency

also produces a limiting factor to produce cereal crops [12]. The grains of maize crops have a positive response towards nitroaen. The deficiency of nitrogen in the maize crop or any other crop reduces the leaf area index because of the reduction in the light interception and hence causes a reduction in grain yield [13]. With the proper supply of nitrogen to the crop or soil, the quality characteristics like protein content also get improved. The very low and very high doses of nitrogen to the crop affect the grain quality of maize. So, it is necessary to provide an optimum dose of nitrogen and other nutrients to the crop plant for its proper growth and development and for maintaining the quality characteristics of the crop [14-18].

2. METHODOLOGY

The research experiment was conducted under the Department of Agronomy, School of Agriculture, Lovely Professional University. Kapurthala, Phagwara, District Jalandhar, Punjab. The lovely professional university is located 360Km far away from New Delhi, which is the capital of India.. The trial is performed under different planting densities and different doses of nitrogen on the spring maize crop. The design used for this experiment is a randomised block design.

3. CLIMATIC CONDITIONS

The research experiment site of Lovely Professional University Phagwara comes under subtropical regions of India. The annual rainfall recorded at the experimental site is about 200-1000mm/year. The highest temperature observed in the experimental site is 48°C. The temperature required for the proper growth and development of spring maize is 18-28°C.

4. TREATMENTS DETAILS

The treatment used for the research purpose is nine in number with three replications. The variety used for the field experiment is DKC 9108 PLUS and is taken from the local seed shop located in Phagwara, Punjab. There are three planting densities with P1= 60×21 cm, P2= 60×18 cm and P3= 60×15 cm and three different levels of nitrogen N1= 80Kg N/ha, N2= 120Kg N/ha and N3= 160Kg N/ha are used. Treatment T1 is the application of 80kg nitrogen with 79365 plants per hectare. The spacing used is 60x21cm. Treatment T2 is the application of 120kg nitrogen with 79365 plants per hectare with the spacing of 60x21cm. Treatment T3 is the application of 160kg nitrogen with 79365 plants per hectare. The spacing used is 60x21cm. Treatment T4 is the application of 80kg nitrogen with 92592 plants per hectare. The spacing used is 60×18cm. Treatment T5 is the application of 120kg nitrogen with 92592 plants per hectare. The spacing used is 60×18 cm. Treatment T6 is the application of 160kg nitrogen with 92592 plants per hectare. The spacing used is 60×18cm. Treatment T7 is the application of 80kg nitrogen with 1,11,111 plants per hectare. The spacing used is 60×15cm. Treatment T8 is the application of 120kg nitrogen with 1,11,111 plants per hectare. The spacing used is 60×15cm. Treatment T9 is the application of 160kg nitrogen with 1,11,111 plants per hectare. The spacing used is 60×15cm (Table 1).

Table 1. Treatment details

Treatments	Treatments details
T1	80 kgs N _{2.} ha ⁻¹
T2	120 kgs N ₂ .ha ⁻¹
T3	160 kgs N ₂ ha ⁻¹

5. OBSERVATIONS RECORDED

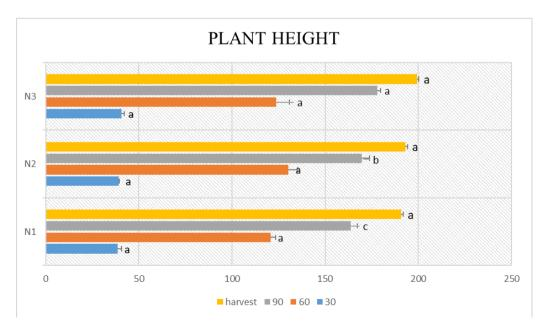
The observations are recorded by taking the averages of five samples per plot at 30DAS, 60DAS and 90DAS of spring maize. Plant height,

number of leaves, dry weight, shelling percentage, grain yield, test weight and stover yield are calculated. The plant height is recorded with the help of measuring tape, the number of leaves is calculated manually, the dry weight is calculated with the help of a measuring cylinder and the test weight is calculated with the help of a digital microbalance.

6. RESULTS AND DISCUSSION

6.1 Effect of Different Nitrogen Levels on Spring Maize

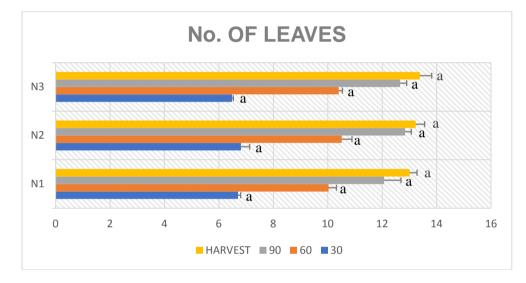
1. Plant height (cm): The plant height at different nitrogen levels were observed and the results showed that the maximum plant height was observed in the N3 (160kg/ha) with 40.82cm. After that, it was found in N2 (120kg/ha) with 39.27cm. The least plant height was observed in N1 (80kg/ha) with 38.72cm at 30DAS. At 60DAS, the maximum plant height of 130.37cm was observed in N2 (120kg/ha) and the least plant height was found in N1 (80kg/ha) with 120.91cm. At 90DAS, the maximum plant height was achieved by N3 (160kg/ha) with 178.11cm and the least plant height was achieved by N1 (80kg/ha) with 163.66cm. At the harvest stage, the maximum plant height was achieved by N3 (160kg/ha) with 199.28cm and the least plant height was noticed in N2 (120kg/ha) with 190.82cm shown in graph 1.



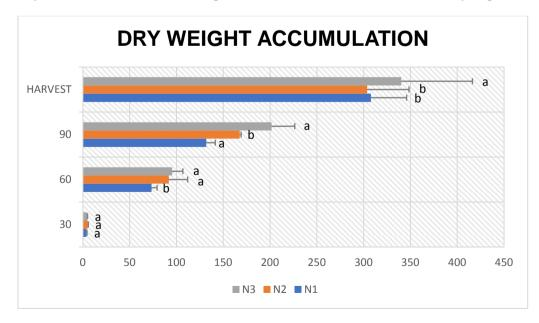
Graph 1. Effect of Different Nitrogen Levels on the Plant Height of Spring Maize

2. The number of leaves: The number of leaves at 30DAS was observed, the maximum number of leaves was found in N2 (120kg/ha) with 6.81 and the least number of leaves 6.48 was found in N3 (180kg/ha). At 60 DAS, the maximum number of leaves are observed in N2 (120kg/ha) with 10.51 and the least number of leaves were found in N1 (80kg/ha) with 10.03. At 90DAS, the maximum number of leaves was found in N2 (120kg/ha) with 12.84 and the least number of leaves was obtained in N1 (80kg/ha) with 12.07. At the harvest stage, the maximum number of leaves was found in N3 (160kg/ha) with 13.38 and the least was found in N1 (80kg/ha) with 13.38 and the least was found in N1 (80kg/ha) with 13.01 as an average shown in Graph 2.

3. Dry weight (g): The dry weight accumulation per plant was observed. At 30DAS, the maximum dry weight accumulation was observed in N2 (120kg/ha) with 5.11g and the least was observed in N1 (80kg/ha) with3.88g. At 60DAS, the maximum dry weight was accumulated in N3 (160kg/ha) with 95.36g and the least was observed in N1 (80kg/ha) with 73.35g. At 90DAS, the dry weight was observed maximum at N3 (160kg/ha) with 201.66g and the least was observed at N1 (80kg/ha) with 131.77g. At the harvest stage, the maximum dry weight was noticed in N3 (160kg/ha) with 303.61g shown in Graph 3.



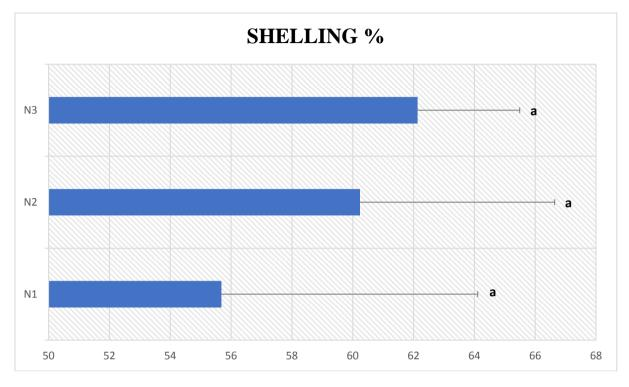
Graph 2. Effect of different nitrogen levels on the number of leaves of spring maize



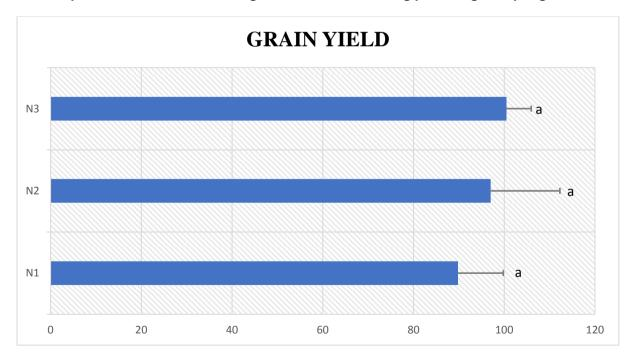


4. Shelling percentage (%): The maximum number of shelling percentage was found in N3 (160kg/ha) with 62.13% and the least was observed in N1 (80kg/ha) with 55.68% shown in Graph 4.

5. Grain yield (q/ha): The grain yield was observed maximum at the highest nitrogen level N3 (160kg/ha) with 100.48q/ha and the least were observed at N1 (80kg/ha) with 89.81q/ha shown in graph 5.



Graph 4. Effect of different nitrogen levels on the shelling percentage of spring maize



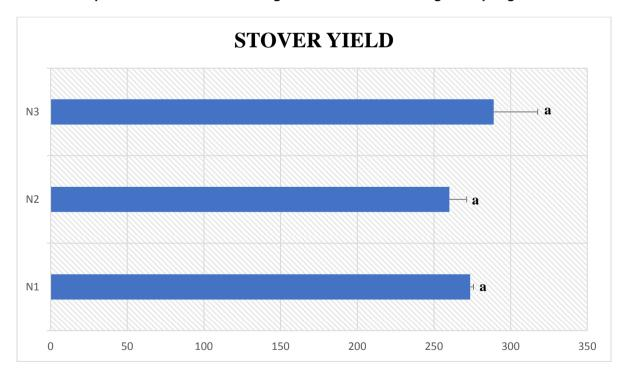
Graph 5. Effect of different nitrogen levels on the grain yield of spring maize

6. Test weight (g): The maximum test weight was found in N3 (160kg/ha) with 22.75g and the least was found in N1 (80Kg/ha) with 21.74g shown in Graph 6.

7. Stover yield (q/ha): The maximum stower yield is observed in N3 (160kg/ha) with 288.95q/ha and the least was observed in N2 (120kg/ha) with 260.11q/ha shown in Graph 7.



Graph 6. Effect of different nitrogen levels on the test weight of spring maize





7. CONCLUSION

From this research "Effect of different nitrogen levels on the growth and vield of spring maize" when three different nitrogen levels N1=80Ka N/ha, N2=120Kg n/ha and N3= 160Kg N/ha are compared with each other. The results show that the maximum grain yield was found in the highest amount of nitrogen applied treatment which is N3=160Kg/ha. This treatment shows the best results as compared to the other nitrogen doses applied. There is an increase in the plant height, number of leaves per plant and dry weight accumulation in plants. Along with this the test weight and yield also increase in this treatment. The shelling percentage, grain yield and stower yield increased in the treatment N3 with 160Kg N/ha. While comparing the three different nitrogen doses in the spring maize crop, the best results are found in the highest nitrogen doses with 160Kg N/ha. After that, good results are found in the moderate nitrogen level with 120Kg N/ha. The least results are found in the lowest nitrogen application with 80Kg N/ha. Hence, from this research trial, we conclude that the treatment with the highest nitrogen level provides the best results and give the highest yield in the spring maize crop.

ACKNOWLEDGEMENT

N.P, C.M. gratefully acknowledge the support provided by Lovely Professional University.

COMPETING INTERESTS

Authors have declared that no competing interests exist.

REFERENCES

- Iqbal MA, Ahmad Z, Maqsood Q, Afzal S, Ahmad MM. Optimizing nitrogen level to improve growth and grain yield of spring planted irrigated maize (*Zea mays* L.). J. Adv. Bot. Zool. 2015;2(3):1-4.
- LI GH, CHENG GG, LU WP, LU DL. Differences of yield and nitrogen use efficiency under different applications of slow release fertilizer in spring maize. Journal of Integrative Agriculture. 2021;20(2):554-564.
- 3. Ali N, Anjum MM. Effect of different nitrogen rates on growth, yield and quality of maize. Middle-East J. Agric. Res. 2017;6(1):107-112.

- 4. Aslam M, Iqbal A, Zamir MI, Mubeen M, Amin M. Effect of different nitrogen levels and seed rates on yield and quality of maize fodder. Crop Environ. 2011;2(2):47-51.
- Woldesenbet M, Haileyesus A. Effect of nitrogen fertilizer on growth, yield and yield components of maize (*Zea mays* L.) in Decha district, Southwestern Ethiopia. International Journal of Research-Granthaalayah. 2016;4(2):95-100.
- Amin MEMH. Effect of different nitrogen sources on growth, yield and quality of fodder maize (*Zea mays* L.). Journal of the Saudi Society of Agricultural Sciences. 2011;10(1):17-23.
- Asif M, Saleem MF, Anjum SA, Wahid MA, Bilal MF. Effect of nitrogen and zinc sulphate on growth and yield of maize (*Zea mays* L.). Journal of Agricultural Research. 2013;51(4).
- Farhad W, Saleem MF, Cheema MA, Hammad HM. Effect of poultry manure levels on the productivity of spring maize (*Zea mays* L.). J. Anim. Plant Sci. 2009;19(3):122-125.
- Karkia M, Pantha BP, Subedia P, GCa A, Regmib R. Effect Of Different Doses Of Nitrogen On Production Of Spring Maize (*Zea mays*) In Gulmi, Nepal. Sustainability in Food and Agriculture (SFNA). 2020;1(1):1-5.
- Rasheed M, Ali H, Mahmood T. Impact of nitrogen and sulfur application on growth and yield of maize (*Zea mays* L.) crop. J. Res. Sci. 2004;15(2):153-157.
- Onasanya RO, Aiyelari OP, Onasanya A, Oikeh S, Nwilene FE, Oyelakin OO. Growth and yield response of maize (*Zea* mays L.) to different rates of nitrogen and phosphorus fertilizers in southern Nigeria. World Journal of Agricultural Sciences. 2009;5(4):400-407.
- 12. Eltelib HA, Hamad MA, Ali EE. The effect of nitrogen and phosphorus fertilization on growth, yield and quality of forage maize (*Zea mays* L.). Journal of Agronomy; 2006.
- Imran S, Arif M, Khan A, Khan MA, Shah W, Latif A. Effect of nitrogen levels and plant population on yield and yield components of maize. Advances in Crop Science and Technology. 2015;1-7.
- 14. Abouziena HF, El-Karmany MF, Singh M, Sharma SD. Effect of nitrogen rates and weed control treatments on maize yield

and associated weeds in sandy soils. Weed Technology. 2007;21(4):1049-1053.

- Khan F, Khan S, Fahad S, Faisal S, Hussain S, Ali S, Ali A. Effect of different levels of nitrogen and phosphorus on the phenology and yield of maize varieties. American Journal of Plant Sciences; 2014.
- Mukhtar T, Arif M, Hussain S, Tariq M, Mehmood K. Effect of different rates of nitrogen and phosphorus fertilizers on

growth and yield of maize. J. Agric. Res. 2011;49(3):333-339.

- 17. Shirazi SM, Yusop Z, Zardari NH, Ismail Z. Effect of irrigation regimes and nitrogen levels on the growth and yield of wheat. Advances in Agriculture; 2014.
- Sinclair TR, Muchow RC. Effect of nitrogen supply on maize yield: I. Modeling physiological responses. Agronomy Journal. 1995;87(4):632-641.

© 2022 Prudhvi and Mehta; This is an Open Access article distributed under the terms of the Creative Commons Attribution License (http://creativecommons.org/licenses/by/4.0), which permits unrestricted use, distribution, and reproduction in any medium, provided the original work is properly cited.

> Peer-review history: The peer review history for this paper can be accessed here: https://www.sdiarticle5.com/review-history/85463