

Asian Journal of Environment & Ecology

18(1): 72-81, 2022; Article no.AJEE.87741 ISSN: 2456-690X

# Evacuation of Hexavalent Chromium from an Aqueous Solution by Application of Chitosan Based Activated Carbon Prepared from *Butea monosperma* Bark

# S. S. Hunge <sup>a\*</sup>

<sup>a</sup> Chintamani College of Science, Pombhurna District, Gondwana University, Chandrapur-442918, Gadchiroli (MS), India.

#### Author's contribution

The sole author designed, analyzed, interpreted and prepared the manuscript.

#### Article Information

DOI: 10.9734/AJEE/2022/v18i130306

#### **Open Peer Review History:**

This journal follows the Advanced Open Peer Review policy. Identity of the Reviewers, Editor(s) and additional Reviewers, peer review comments, different versions of the manuscript, comments of the editors, etc are available here: https://www.sdiarticle5.com/review-history/87741

**Original Research Article** 

Received 12 March 2022 Accepted 24 May 2022 Published 31 May 2022

# ABSTRACT

Industrial waste water may pollute the environment because of the presence of heavy metal ions bonded together. Heavy metal is a major source of pollution and harm to the environment across the world. Biological and environmental damage is caused by heavy metal contamination of drinking water and wastewater. Toxic, non-biodegradable, and long-lasting, they are an imperative must to remove. Environmental pollution is exacerbated by the presence of hexavalent chromium metal ion in waste water from numerous industrial facilities. Standard physical and chemical treatment procedures for removing hexavalent chromium are documented in the literature. In addition to being expensive and energy consuming, these processes appear to also result in the accumulation of hazardous byproducts. The current study used chitosan-coated Butea monosperma bark activated carbon to extract hexavalent chromium from an aqueous solution. The batch experiment was used to investigate pH effect, time of contact with adsorbent, adsorbent dose, and the starting concentration of Cr (VI) ions. The pH of the biosorbent was found to be optimum at three for Cr(VI) sorption. The elimination of Cr(VI) from the solution will be accelerated with rise of contact time. Up to 94% more Cr (VI) can be extracted for every unit increase in adsorbent dose. As the blood level of Cr (VI) increased, so did the clearance rate. In this study, researchers discovered that pre-treated biosorbent was an excellent material for eliminating of Cr(VI) ions from contaminated water.

Keywords: Biosorption; Butea Monosperma Bark (BMB); chitosan; hexavalent chromium.

#### **1. INTRODUCTION**

People all across the world are dealing with the bad side of industrialisation. which is contamination of the environment. Environmental and human health might be seriously jeopardized if rapid industrialisation and an increase in global pollution result in significant metal contamination [1,2]. There are several companies that leak hazardous metals into the environment in amounts great enough to damage public health and environment. [3]. Contamination of organic materials, nutrients, microbes, and heavy metals [4] is the most common problem with surface and ground water supplies. Cadmium, arsenic, chrome, copper, lead, and mercury are common heavy metals [5]. Heavy metals may be found in the effluent of enterprises like as metal processing, lowland leachate, mining, pulp and paper, and pesticides, to name a few [6]. Heavy metal ions can cause a wide range of disorders that impact the nervous, digestive, respiratory, reproductive, and circulatory systems because they can harm the enzyme system in living organs [7]. Chromium, a heavy metal, is particularly hazardous to aquatic life [8]. According to some estimates, this element is the eighth most common on the Earth. These toxins will accumulate in plant cells and become harmful to animals and humans once they pass through the particle channels on the membrane. According to a series of studies, Chromium has been found to cause damage to a number of different organs. Because of this, the removal of Cr from contaminated water using proper agents is essential for global progress in heavy metal studies [9]. A wide range of industrial wastes, including electroplating, animal skin tanning, cement mining and textile dyeing and dye manufacture as well as paper ink and aluminium conversion coating activities, steel fabrication and facilities that create industrial inorganic chemicals, paints and pigments and metal improvement, fertiliser and photography all contain chromium. This poses a major health and environmental concern to people and other animals [10-13]. As far as environmental stability is concerned, the most stable forms of Cr are hexa- and trivalent chromium's. For this reason, Cr(VI) may be a strong oxidizer capable of penetrating biological cell membranes because of its resemblance in structure to sulphates. Despite the fact that Cr(III) is regarded a micronutrient at low levels, it may be harmful at high concentrations, thus it is best to avoid it.

Cancer, urinary organ damage, epigastric discomfort, nausea, vomiting, and mortality have all been related to Cr(VI) compounds [14,15]. If waste from the tanning and electroplating, textile dyeing, mining, and wood preservation sectors is not properly disposed of or managed, harmful Cr(VI) compounds may be released into the environment. It is defined by world Health Organization (WHO) that wastewater contain hexavalent chromium concentrations of less than mg/L [16]. According to the US 0.05 Environmental Protection Agency, the maximum concentration of Cr(VI) in drinking water is 0.05 mg/L, whereas the maximum concentration of Cr(VI) in inland surface waters is 0.1 mg/L [17]. Skin irritation, liver damage, and lung congestion may occur if the level of water containing hexavalent chromium exceeds the acceptable limit for that particular chemical [18]. As a result. enterprises must reduce their wastewater's Cr(VI) concentration to a safe level before dumping it into the water supply. Chromium can be extracted from industrial wastewater using a variety of techniques, including ion exchange electro-dialysis [19,20]. chemical [21], coagulation [22], nanoparticles [23], membrane filtering [24], electrochemical technologies [25], adsorption [26]. There are various and drawbacks to these methods, including high capital costs, ineffective removal of metals, a big amount of hazardous sludge, and a high energy consumption [28]. Biomaterials such as bacteria, fungus, algae, industrial waste, and agricultural waste have lately gained attention in the removal of chromium from wastewater that includes adsorbents/biosorbents chromium [29-33]. Operational costs and inconsistencies in performance are some of the drawbacks of these methods. Because of its great potency, costeffectiveness, reusability of adsorbent and convenience of operation, adsorption is the most effective approach for eliminating hazardous metals from waste water [34]. To remove the metal chromium (VI) from the contaminated water, there are several adsorbents available [35-39]. Commercial adsorbents, in addition to their high price and low absorption capacity, have trouble in the separation process. As a result, demand for less expensive activated carbon made from locally accessible garbage has increased. According to many research, agricultural waste and byproducts such as maize cob [40], sawdust [41], hazelnut shell [42], groundnut hull [43], sugarcane pulp [44], pea pod peel [45], avocado seed kernel [46], tea waste [47] and olive pulp [48] as adsorbents to remove Cr(VI) from contaminated water. Despite multiple research on low-cost adsorbents, additional costeffective adsorbents to extract Cr(VI) from waste water are still essential. The recent work implies the studies conducted to extract Cr (VI) in an aqueous solution using activated carbon from Butea Monosperma bark as Chitosan was covered. This ostentatiously named seed plant is actually part of a much larger seed family known as Butea monosperma. In Avurveda, Unani, and Homeopathy as well as others, modern medicine has found a place. 2-acetamido-2-deoxy-Dglucose-(N-acetylglucosamine) polymer chitosan is produced by deacetylation of chitin with a strong alkaline solution. It has extraordinary qualities, both in terms of chemistry and physics. Biodegradable and kind to the environment, Chitosan, a biosorbent, may be dissolved at low pH levels due to its biocompatibility. As a bonus. it is extremely malleable and has a tendency to gel when exposed to water [49,50] An SEM, FTIR, XRD and TG analysis of the composite sorbent material were utilised to determine its characteristic properties. When the biosorbent was tested at 305K in batch isothermal equilibrium testing, its ability to remove Cr (VI) was determined. Researchers took into account the adsorbent dose, contact time, and starting Cr(VI) concentrations. So it has been concluded that the newly synthesised composites can be used to remove carcinogenic Cr(VI) from contaminated water.

# 2. MATERIALS AND METHODS

# 2.1 Chemicals

Merck supplied all of the analytical-grade compounds utilised in the experiment.

# 2.2 Preparation of Activated Carbon from the *Butea Monosperma Bark* (ACBMB)

Butea monosperma Bark was collected from the native forest area. Pieces of the tree's bark were hacked off. To prevent the release of any bark colour into the solution, the sand particles attached with the bark was rinsed under running water and then formaldehyde-treated. Deionized water should be used for a final rinse. After that, they were exposed to the sun for five days to dry. A pyrolysis method was used to carbonise the bark after it had been dried. In order to eliminate volatile products and regenerate residue into a char, the temperature of the furnace fluctuated between 800-900<sup>o</sup>C for around 7 to 8 hours at

this temperature. The char was then heated in a microwave oven to activate it. For 40 minutes, the microwave instrumentation's input power was set to 360W. We used 120-200 metric linear unit size to screen the activated carbon particles to ensure they were free of impurities. A double-distilled water wash followed by a four to five-hour drying period at 105°C finished off the setup process.

# 2.3 Preparation of Chitosan Gel

It was filtered after 1000 cc of 10% oxalic acid was added to 30gm Chitosan with steady stirring. The mixture was warmed between  $40^{\circ}$ C to  $45^{\circ}$ C in order to get the optimal intermixture. It was a white viscous gel made of chitosan with oxalic acid.

# 2.4 Coating of Surface of ACBMB with Chitosan Gel

Using a water bath, we made 500 cc of Chitosan gel diluted with distilled water and warmed between the temperatures  $40^{\circ}$ C -  $45^{\circ}$ C. Using a rotator shaker, we added gradually 300 g of ACBMB to a diluted chitosan gel and continuous stirring for 24 hours. A deionized water wash and drying was then done on the chitosan coated ACBMB (CCACBMB). The technique was repeated three times to coat the ACBMB surface with a thick layer of chitosan. About 30 to 35 percent of the chitosan was covered. It was then cleansed with deionized water, dried in the sun, and neutralised with 0.5 percent sodium hydroxide.

# 2.5 Characterization of CCACBMB

CCACBMB was characterised using  $\ensuremath{\mathsf{FTIR}}$  ,  $\ensuremath{\mathsf{SEM}}$  , XRD, and TGA

# 2.6 Adsorption Studies

Cr stock solution is gradually reduced to prepare working standards solution of Cr(VI). CCACBMB was employed in a batch equilibrium technique to remove Cr (VI). Several variables were assessed, including pH of the solution, time in contact with the adsorbent, dose of the adsorbent, and the initial concentration of Cr (VI) ion. The Cr(VI) ion concentration in a 50 ml solution was 20 mg/l, while the adsorbent concentration g/lit. In 20 was 5 ma/l concentrations of Cr(VI) at 32°C, the effect of adsorbent dose is studied by varying the quantity of adsorbent from 1gm to 9gm. Initial concentration effect was studied by varying the concentration of Cr (VI) ions from 10mg/l to 50 mg/l with 5gm/l of adsorbent. An atomic absorption spectrophotometer was used to measure the residual concentration.

#### 3. RESULT AND DISCUSSION

# 3.1 Characterization of Composite (CCACBMB)

The functional groups on the sorbent material were studied using FTIR analysis. CCACBMB's FTIR spectrum (Fig. 3) shows a wide range of absorption peaks, demonstrating the compound's intricacy. FTIR study pointed to free amino groups as well as water and hydroxyl groups as the source of the broad absorption band at 3438.57cm<sup>-1</sup>. The broad nature of the band because of merging of bands due to -OH and -NH group. FTIR of CCACBMB shows the precise signal at 1612.03cm<sup>-1</sup>(strong absorption) and 2284.47cm<sup>-1</sup> (weak absorption), which can be assigned to the acyl amino group and S-H vibration respectively. C-H and O-H deformation vibrations may be found in the 1314.26cm band. The stretching of the C-OH bond may be responsible for an extra peak at 1230 cm<sup>-1</sup>. At 779.13cm<sup>-1</sup>, -CH<sub>2</sub> rocking is fully evident.

Fig. 4 SEM picture of adsorbent implies that the distinct pore structure created on the surface of CCACBMB. On the surface, there is no sign of cellulose structure. However, the CCACBMB's surface is covered in a plethora of microscopic voids. The material's large surface area and excellent sorptive properties were a result of its cavity-like structure. The pore size of cavities on the surface of a material determines the amount of heavy metal that may be accumulated. Since heavy metals have an increased tendency to adhere to the surface of the CCACBMB, it is a good adsorbent.

Fig. 5 shows XRD analysis of chitosan film (a), activated carbon (b), and chitosan amalgamated film (c). Chitosan characteristic peak at  $2\theta$ =  $25^{\circ}$  can be seen in Figure 5(a), which corroborated the diffractogram. This unsatisfactory outcome is consistent with the bioactivity of polyester as a result of the use of chitosan. The amorphous form was confirmed by the diffractogram of activated Carbon from *Butea Monosperma* bark (figure 5b). Amorphous chitosan amalgamated film is guaranteed by the addition of activated carbon to the chitosan film, as shown in figure (5c). To maximise adsorption, this amorphous segment has active regions that are more available to the adsorbate.

Fig. 6. Thermogravimetric analysis of CCACBMB : The TG curve for CCACBMB is shown in Fig. 6. From this figure, we can see that four weight loss steps had been consecutive observed with CCACBMB. The loss of water content at the adsorbent's surface (about 6.5 percent) at 132.71 C may indicate that the adsorbent's characteristics are hygroscopic. The scission of the ether linkage inside the chitosan skeleton results in a 26 percent weight loss of the adsorbent, according to the thermograph at 342.89 C. The 20% weight loss indicated by CCACBMB is determined at 487.23<sup>o</sup>C. This may be due to the loss of some volatile material from the adsorbent material. At 698.69<sup>0</sup>C, the weight loss of the adsorbent is approximately 20.0%, which corresponds to the thermal decomposition of the glucosamine moiety at some stage in the degradation of the chitosan. After 700°C, round 10% residue remain. This highly stable residue even at 700°C or higher seems to be an inorganic component contained in CCACBMB adsorbent consisting of minerals and ash that are non-degradable at high temperatures.

**Effect of pH:** The pH was determined by looking at how much concentration of  $H^+$  ion in the solution. Aqueous pH impacts the solubility of metal ions in solution, making it essential for ion adsorption. The impact of pH on the elimination of hexavalent chromium by using composite material ie. CCACBMB tuned into result (Fig.7). From graph it clearly implies that from pH 1.0 to 3.0, the elimination of Cr(VI) rises, and reaches a maximum at 3.0. The elimination percentage increases from 55.0 to 95.8 percentage when the pH rises from 1.0 to 3.0. From pH 3 to 6, the elimination rate decreases gradually to 80%, then lowers an additional 65% as the pH climbs to 8.0.

Effect of Contact Time: Impact of contact time with percent removal of Cr(VI) by used of composite material was calculated and end outcomes shown in Fig. 8. Histogram indicate the elimination of Cr(VI) by the composite adsorbent accelerated with rise of contact time before reached to equilibrium. Various parameters which includes adsorbent dose, solution pH, initial Cr(VI) ion concentration was unbroken maximum. Fig. 8 represents that elimination potency of metal ion accelerated from 55 percent to 94 percent with rise in time of contact with adsorbent from 60 min to 120 min. For CCACBMB, a contact time of 120 minutes was shown to be optimum. Beyond that time, elimination of Cr(VI) metal ion was stable.



Fig. 1. Bark of Butea Monosperma Tree



Fig. 2. Chitosan Coated Activated Carbon (CCACBMB)

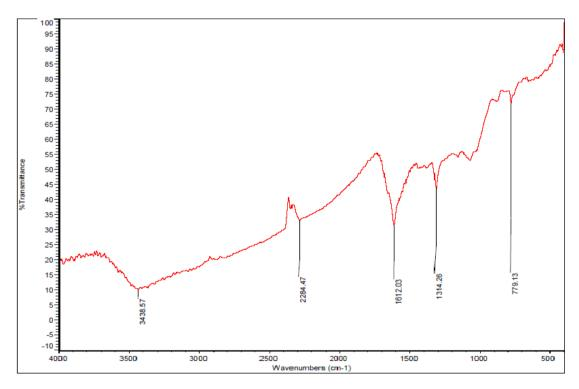


Fig. 3. FT-IR spectra of CCACBMB

Effect of Adsorbent Dosage: Other variables, such as pH, contact time, and beginning concentration, remained constant while the CCACBMB concentration rose from 1 to 9 g/l. Researchers were able to investigate the effect of dose on the removal of Cr (VI) from the contaminated water. As can be seen in the graph, 94.5 percent of the Cr(VI) was removed

when the concentration of CCACBMB was raised upto 6gm. As a result, a bigger percentage of the pores and surface area were revealed. Cr (VI) adsorption was increased by increasing the concentration of CCACBMB. Cr(VI) ions stay virtually constant in the solution after 6gm dose of adsorbent has been used, therefore adsorption is constant.




Fig. 4. SEM picture of Composite at 2000 x

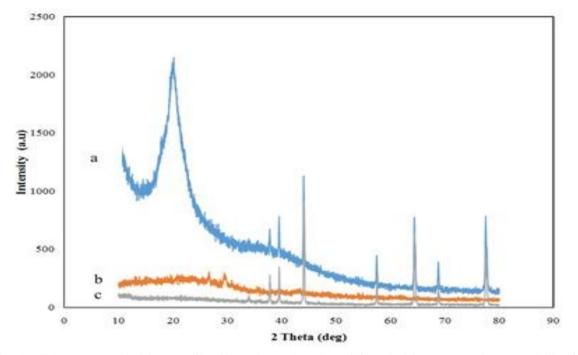


Fig. 5. XRD spectra of chitosan film (a) activated carbon (b) and chitosan amalgamated film (c).

Effect of initial metal ion concentration: The percentage elimination of Cr(VI) with concentration is represented in Fig.10 It is observed that an increasing the metal ion concentration through the composite, reduced the elimination percentage. In this experiment, the effect of starting concentration was studied

between 10mg/l to 50mg/l. Concentration of adsorbent was kept constant to 5g/L. The final results revealed up to a 73% reduction in percentage elimination of Cr(VI). Adsorbents have confined a wide variety of active sites to saturate at a certain concentration, which justifies this result.

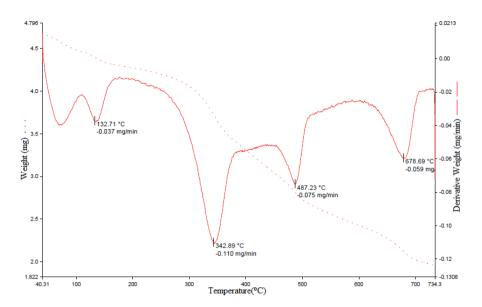
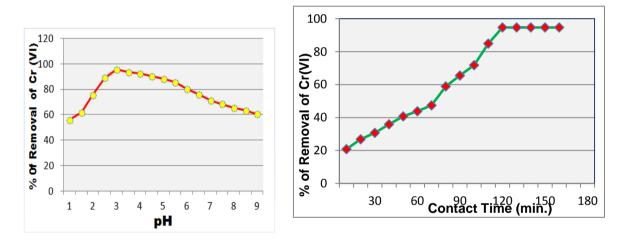
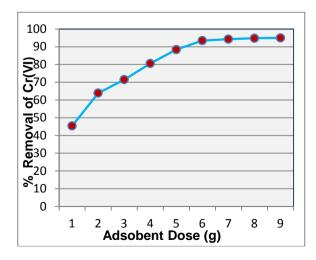


Fig. 6. TG curve of composite (CCACBMB)







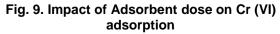


Fig. 8. Impact of Contact time on Cr (VI) adsorption

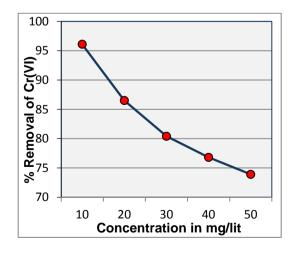


Fig. 10. Impact of concentration on Cr(VI) adsorption

#### 4. CONCLUSION

- Chitosan coated activated carbon successfully prepared from Butea Monosperma tree bark and characterized using SEM, XRD, FT-IR and TG analysis.
- CCACBMB was successfully utilized as an adsorbent for elimination of Hexavalent Chromium.
- At pH=3, CCACBMB achieved a 96% removal efficiency for Cr (VI). Adsorption is extremely sensitive to pH changes. As pH increased, so did the efficacy of eliminating Cr(VI).
- Additional dosage and contact time were shown to promote Cr(VI) elimination by up to 94% to 96% if further increases were made.
- The Percentage elimination of Cr(VI) reduced with rise of concentration of Cr(VI) ion keeping adsorbent concentration was constant.
- The composite biosorbent CCACBMB material is a cost-effective and environmentally friendly utilised to remove Cr(VI) from aqueous solutions.

#### ACKNOWLEDGEMENT

Authors are highly thankful to Dr. Pralhad Rahangadale and Dr. Mamata Lanjewar, PGTD Of Chemistry, RTM Nagpur University, Nagpur for their valuable guidance, moral support, timely help and constant encouragement during the course of this investigation. Authors are also thankful to Managing Director of Deenee Chemical Laboratory (DCL), Chandrapur for allowing using atomic absorption spectrophotometer and UV-Visible spectrophotometer and other instrumental facilities as and when required.

# **COMPETING INTERESTS**

Author has declared that no competing interests exist.

# REFERENCES

- Banerjee SS, Chen DH. Fast removal of copper ions by gum arabic modified magnetic nano adsorbent. Journal of Hazardous Materials. 2007;147:792-797.
- 2. Yu Ting Zhou, Hua Li Nie, Christopher Branford White, Zhi Yan He, Li Min Zhu. Removal of Cu2+ from aqueous solution

by chitosan coated magnetic nano particles modified with Į- ketoglutaric acid. Journal of Colloid and Interface Science. 2009;330:29-37

- Kannan N, Sundaram MM. Kinetics and mechanism of removal of methylene blue by adsorption on various carbons-A comparative study. Dyes Pigm. 2001;51(1):25-40.
- Malise L, Rutto H, Seodigeng T, Sibali L, Ndibewu P. Adsorption of Lead Ions onto Chemical Activated Carbon Derived from Waste Tire Pyrolysis Char: Equilibrium and Kinetics Studies, Chemical Engineering Transactions. 2020;82:421-426.
- 5. Ru J, Wang X, Wang F, Cui X, Du X, Lu X, Ui .O series of metal-organic frameworks composites as advanced sorbents for the removal of heavy metal ions: Synthesis, applications and adsorption mechanism, Ecotoxicology and Environmental Safety. 2021;208:111577.
- Guo X, Liu A, Lu J, Niu X, Jiang M, Ma Y, Liu X, Li M. Adsorption Mechanism of Hexavalent Chromium on Biochar: Kinetic, Thermodynamic, and Characterization Studies, ACS Omega. 2020;5(42):27323-27331.
- Abbas A, Al-Amer AM, Laoui T, Al-Marri MJ, Nasser MS, Khraisheh M, Atieh MA. Heavy metal removal from aqueous solution by advanced carbon nanotubes: critical review of adsorption applications, Separation and Purification Technology. 2016;157:141-161,
- Owalude SO, Tella AC. Removal of hexavalent chromium from aqueous solutions by adsorption on modified groundnut hull, Benisuef university. Journal of Basic and Applied Sciences. 2016;5:377–388.
- 9. Thi ND. Evaluating the Removal of Hexavalent Chromium (Cr -VI) in Wastewater by Low-Cost Adsorbent Modified from Waste Fly Ash, Chemical Engineering Transactions. 2021;89:547-552.
- Wenjun jiang, Miguel Pelaez, Dionysios D Dionysiou, Mohammed H Entezari, Dimitra Tsoutsou, Kevin O Shea. Chromium (VI) removal by maghemite nanoparticles. Chemical Engg. Journal. 2013;222:527-533.
- Anupam K, Dutta S, Bhattacharjee C, Datta S. Adsorptive removal of chromium (VI) from aqueous solution over powdered activated carbon: Optimisation through

response surface methodology. Chemical Engineering Journal. 2011 Sep 1;173(1):135-43.

- 12. Polowczyk I, Urbano BF, Rivas BL, Bryjak M, Kabay N. Equilibrium and kinetic study of chromium sorption on resins with quaternary ammonium and N-methyl-Dglucamine groups. Chemical Engineering Journal. 2016 Jan 15;284:395-404.
- Selvaraj K, Manonmani S, Pattabhi S. Removal of hexavalent chromium using distillery sludge. Bioresource Technology. 2003 Sep 1;89(2):207-11.
- 14. Browning E. Chromium in Toxicity of Industrial Metals, Butterworths and Co., London, UK, 2nd edition; 1969.
- 15. Cieślak-Golonka M. Toxic and mutagenic effects of chromium (VI). A review. Polyhedron. 1996 Aug 5;15(21):3667-89.
- 16. WHO, 2nd ed. Guidelines for Drinking Water Quality vol. 1, World Health Organization. 1993;2016.
- 17. Nigam M, Rajoriya S, Singh SR, Kumar P. Adsorption of Cr (VI) ion from tannery wastewater on tea waste: Kinetics, equilibrium and thermodynamics studies, Journal of Environmental Chemical Engineering. 2019;7:103188.
- Raji C, Anirudhan TS. Batch Cr (VI) removal by polyacrylamide grafted sawdust: kinetics and thermodynamics, Water Research. 1998;32:3772–3780.
- 19. Tiravanti G, Petruzzelli D, Passino R. Pretreatment of tannery wastewaters by an ion exchange process for Cr(III) removal and recovery, Water Science Technology. 1997;36:197–206.
- Shi T, Wanga Z, Liub Y, Jiaa S, Changminga D. Removal of hexavalent chromium from aqueous solutions by D301, D314 and D354 anion-exchange resins. Journal of Hazardous Material. 2009;161:900–906.,
- 21. Mohammadi T, Moheb A, Sadrzadeh M, Razmi A. Modeling of metal ion removal from wastewater by electrodialysis, Separation and Purification Technology. 2005;41:73–82.
- 22. Song Z, Williams CJ, Edyvean RGJ. Treatment of tannery wastewater by chemical coagulation, Desalination. 2004;164:249–261.
- 23. Assadi A, Dehghani MH, Rastkari N, Nasseri S, Mahvi AH. Photocatalytic reduction of hexavalent chromium in aqueous solution with zinc oxide nanoparticles and hydrogen peroxide,

Environment Protection Engineering. 2012;38:5–16.

- 24. Kozlowski CA, Walkowiak W. Removal of chromium (VI) from aqueous solution by polymer inclusion membranes, Water Research. 2002;36:4870–4876.
- Dermentzis K, Christoforidis A, Valsamidou E, Lazaridou A, Kokkinos N. Removal of hexavalent chromium from electroplating wastewater by electrocoagulation with iron electrodes, Global NEST Journal. 2011;13:412–418.
- Ali I, Asim M, Khan TA. Low cost adsorbents for removal of organic pollutants from wastewater, Journal of Environmental Management. 2012;113: 70–183.
- 27. Tahir SS, Naseem R. Removal of Cr (III) from tannery wastewater by adsorption onto bentonite clay, Separation and Purification Technology. 2007;53:312– 321.
- Hossain KFB, Sikder MdT, Rahman MdM, Uddin MdK, Kurasaki M. Investigation of Chromium Removal Efficacy from Tannery Effluent by Synthesized Chitosan from Crab Shell, Arabian Journal for Science and Engineering. 2017;42:1569-1577.
- 29. Mohan D, Singh KP, Singh VK. Removal of hexavalent chromium from aqueous solution using low-cost activated carbons derived from agricultural waste materials and activated carbon fabric cloth. Industrial and Engineering Chemistry Research. 2005;44:1027–1042.
- 30. Mohan D, Singh KP, Singh VK. Trivalent chromium removal from wastewater using low cost activated carbon derived from agricultural waste material and activated carbon fabric cloth. Journal of Hazardous Materials. 2006;135(1–3):280–295.
- Han X, Wong YS, Wong MH, Tam NF. Biosorption and bioreduction of Cr (VI) by a microalgal isolate, Chlorella miniata. Journal of hazardous materials. 2007 Jul 19;146(1-2):65-72.
- 32. Park D, Lim SR, Yun YS, Park JM. Reliable evidences that the removal mechanism of hexavalent chromium by natural biomaterials is adsorption-coupled reduction. Chemosphere. 2007 Dec 1;70(2):298-305.
- Singh K, Giri BS, Sahi A, Geed SR, Kureel MK, Singh S, Dubey SK, Rai BN, Kumar S, Upadhyay SN, Singh RS. Biofiltration of xylene using wood charcoal as the biofilter media under transient and high loading

conditions. Bioresource Technology. 2017 Oct 1;242:351-8.

- 34. Rajoriya S, Haquiqi A, Chauhan B, Tyagi G, Pundir AS, Jain AK., Influence of Adsorption Process Parameters on the Removal of Hexavalent Chromium (Cr(VI)) from Wastewater: A Review, Journal of Environmental Treatment Techniques. 2020;8 597- 603.
- 35. Khezami L, Capart R. Removal of chromium (VI) from aqueous solution by activated carbons: kinetic and equilibrium studies. Journal of hazardous materials. 2005 Aug 31;123(1-3):223-31.
- Tsoutsou, Kevin O Shea., Chromium (VI) removal by magnetite nanoparticles. Chemical Engineering Journal. 2013. 222;527-533.
- Innousa Zongo, Jean Pierre Leclerc, Hama 37. Amadou Maiga, joseph Wethe, Francois Lapicque. Removal of Hexavalent chromium from industrial wastewater by electrocoagulation: А comprehensive comparison of aluminium and iron electrodes. Separation and Purification Technology. 2009;66:159-166.
- Stevan Luther, Nathan Borfeld, Jisoo Kim, Parsons JG., Removal of arsenic from aqueous solution: A study of the effects of pH and interfering ions using iron oxide nanomaterials. Microchemical Journal. 2012;101:30-36.
- 39. Sonia Recillas, Ana Garcia, Edgar Gonzalez, Eudald Casals, Victor Puntes, Antoni Sanchez, Xavier Font., Use of  $CeO_2$ , TiO<sub>2</sub> and Fe<sub>3</sub>O<sub>4</sub> nanoparticles for the removal of lead from water Toxicity of nanoparticles and derived compounds. Desalination. 2011;277:213-220.
- 40. Ibrahim MB. Thermodynamics and Adsorption Efficiencies of Maize Cob and Sawdust for the Remediation of Toxic Metals from Wastewater. Journal of Geoscience and Environment Protection. 2013;1(2):18-21.
- 41. Ibrahim MB, Jimoh WLO. Thermodynamics and Adsorption Isotherms for the Biosorption of Cr(VI), Ni(II) and Cd(II) onto Maize Cob. Chemsearch Journal. 2012;3(1):7-12.

- 42. Kobya M. Removal of Cr (VI) from aqueous solution by adsorption onto hazelnut shell activated carbon: kinetic and equilibrium studies. Bioresource Technology. 2004;91:317-321.
- 43. Owalude SO, Tella AC. Removal of Hexavalent Chromium from Aqueous Solution by Adsorption on Modified Groundnut Hull. Beni-Suef University Journal of Basic and Applied Science. 2016;5(4):377-388.
- 44. Kumari P. Application of sugarcane bagasse for the removal of Cr(VI) and Zn(II) from aqueous solution. International Research Journal of Engineering and Technology. 2017;4(2):1670-1673.
- 45. Sharma PK, Ayub S, Tripath CN. Isotherms Describing Physical Adsorption of Cr(VI) from Aqueous Solution using Various Agricultural Wastes s Adsorbents. Cogent Engineering. 2016;3:1-20.
- 46. Mekonnen E, Yitbarek M, Soreta TR. Kinetic and Thermodynamic Studies of the Adsorption of Cr(VI) onto Some Selected Local Adsorbents. South African Journal of Chemistry. 2015;68:45-52,
- 47. Malkoc E, Nuhoglu Y. Potential Tea Factory Waste for Chromium (VI) Removal from Aqueous Solution; Thermodynamic and Kinetic Studies. Separation Purification Technology. 2007;54:291-298.
- 48. Demiral H, Demiral I, Tumsek F, Karabacakoglu B. Adsorption of Chromium (VI) from Aqueous Solution by Activated Carbon Derived from Olive Bagasse and Applicability of Different Adsorption Models. Chemical Engineering Journal. 2008;144:188-196.
- Govindarajan C, Ramasubramanium S Gomathi T, Narmadha Devi, Sudha PN. Sorption studies of Cr (VI) from aqueous solution using nanaochitosan – carboxymethyl cellulose blend, Arch. Appl. Sci.Res. 2011;3(4):127-138. ISSN:0975-508.
- 50. Nomanbhay SM, Palanisamy K. Removal of heavy metal from industrial wastewater using chitosan coated oil palm shell charcoal, Electronic Journal of Biotechnology. 200;8(1). ISSN:0717-3458.

© 2022 Hunge; This is an Open Access article distributed under the terms of the Creative Commons Attribution License (http://creativecommons.org/licenses/by/4.0), which permits unrestricted use, distribution, and reproduction in any medium, provided the original work is properly cited.

Peer-review history: The peer review history for this paper can be accessed here: https://www.sdiarticle5.com/review-history/87741